# NEVADA

**Statewide Comprehensive Outdoor Recreation Plan** 

## **Douglas County Report**

Every five years, the Nevada Division of State Parks (NDSP) leads the development of the Statewide Comprehensive Outdoor Recreation Plan (SCORP), a research-based plan that evaluates the supply and demand of outdoor recreation resources and facilities across all jurisdictions. Specifically, the SCORP identifies outdoor recreation needs and opportunities for recreation improvements and development, provides the foundation for the distribution of Land and Water Conservation Fund (LWCF) monies for outdoor recreation and open space acquisition, and outlines the overall status of outdoor recreation in Nevada.

The 2022-2026 Nevada SCORP was developed over a 12-month period and represents a collaboration between NDSP and the Nevada Division of Outdoor Recreation (NDOR). The following pages provide valuable information that was gained through two public surveys. The data summary includes all 6,072 initial public survey responses and 720 responses to the Part 2: How and Where We Recreate survey. The report further segments the survey respondent data from the eleven frontier counties and provides highlights for the Nye County-specific data set.

This report is intended to assist land management agencies with applications for LWCF funds through the Open Project Selection Process (OPSP). We also hope that this profile will be utilized by legislators, county commissioners, planning commissions, city councils, travel and tourism offices, non-profits, and Parks and Recreation departments to assist with outdoor recreation planning, funding and advocacy.

#### For more information about the SCORP, please go to

http://parks.nv.gov/about/grant-programs/land-and-water-conservationfund/nvscorp

Public Survey Responses:	All Respondents	3 Rural Counties	Douglas County
	6,072	487	339
	100%	9.19%	5.58%



About how much time per week do you spend being active outdoors?

	All Respondents	<b>3 Rural Counties</b>	Douglas County
More than 8 hours	38.04%	44.83%	46.97%
5 - 8 hours	22.78%	23.35%	23.03%
3 - 5 hours	18.41%	14.46%	16.06%
1 – 3 hours	13.54%	12.19%	10.61%
31 - 60 minutes	3.79%	2.89%	1.82%
l don't spend time outdoors every week	1.79%	1.03%	.30%
1 – 30 minutes	1.66%	1.24%	1.21%

#### Question 2

On average, how often did you engage in outdoor recreation during the past 12 months?

	All Respondents	3 Rural Counties	Douglas County
More than once a week	44.43%	44.44%	32.26%
Once a day	26.27%	30.66%	25.81%
Once a week	20.38%	18.52%	32.26%
Once a month	6.51%	5.35%	7.53%
Once every quarter (three months)	1.23%	.82%	1.08%
l am not sure	.81%	.21%	1.08%
Never	.36%	0%	0%

#### **Question 3**

#### How many people are usually in your group when you enjoy outdoor recreation?

	All Respondents	<b>3 Rural Counties</b>	Douglas County
2 people (you and 1 other person)	60.17%	66.28%	68.14%
I am by myself	43.02%	44.70%	48.28%
3 to 5 people	32.76%	35.98%	32.96%
6 to 10 people	8.85%	10.91%	7.98%
11 to 20 people	3.23%	2.82%	1.75%
More than 20 people	1.73%	1.41%	.44%

#### **Question 4**

#### How important to you are the following reasons to recreate outdoors?

	All Respondents	<b>3 Rural Counties</b>	<b>Douglas County</b>
For mental well-being/to feel restored	80.01%	75.73%	77.88%
To enjoy or spend time in nature	77.16%	74.33%	76.67%
To relax/unplug/for solitude	73.52%	69.50%	69.09%
To exercise/improve physical health	69.31%	68.04%	75.30%
To spend time with friends/family	49.91%	47.92%	45.57%
To learn about wildlife, plants, insects, etc.	27.96%	23.17%	22.39%
For spiritual/cultural purposes	21.36%	15.16%	13.93%

#### Do any of the following prevent you from enjoying outdoor recreation?

	All Respondents	3 Rural Counties	Douglas County
Areas too crowded	47.49%	48.94%	51.25%
Recreation areas damaged or overused	29.20%	25.21%	26.25%
None of the above	25.69%	29.45%	29.06%
Conflicts btw people using same trails/parks	25.14%	25.85%	28.44%
Availability of nearby recreational facility	18.71%	11.65%	8.75%
Don't have enough time	17.63%	13.98%	14.06%
Too expensive/don't have the money	8.42%	7.63%	6.88%
Not in good enough shape/not physically fit	7.92%	9.11%	9.06%
Don't have the right equipment	5.86%	4.66%	3.13%
Physically unable	2.37%	3.39%	2.81%

#### Question 6

What trail/road activities have you participated in during the past 12 months?

	All Respondents	3 Rural Counties	Douglas County
Walking	81.00%	81.24%	85.80%
Hiking	80.95%	81.03%	84.29%
Mountain biking	34.14%	32.58%	38.67%
Off Highway Vehicle (OHV) or 4-wheeling	33.50%	37.94%	.91%
Jogging/Running	30.65%	20.82%	23.26%
Backpacking	24.31%	21.24%	22.66%
Road biking	23.98%	24.12%	28.70%
Other	13.65%	15.05%	17.22%
Motorcycling	12.18%	12.99%	10.88%
Horseback riding	5.88%	14.64%	10.57%
None of the above	1.24%	.21%	0%

What water-based activities have you participated in during the past 12 months?

	All Respondents	<b>3 Rural Counties</b>	Douglas County
Swimming	52.90%	48.45%	50.45%
Kayaking	33.13%	40.41%	44.71%
None of the above	28.92%	25.77%	24.17%
Stand-up paddle boarding	22.07%	21.03%	14.80%
Power boating	16.92%	16.29%	8.16%
Water/jet skiing	9.72%	8.25%	7.55%
Canoeing	8.46%	8.25%	21.45%
Other	7.22%	10.10%	9.67%
Whitewater rafting	4.50%	4.33%	5.44%
SCUBA/snorkeling	3.19%	2.06%	2.11%
Sailing	3.09%	3.71%	4.23%

#### **Question 8**

What winter outdoor activities have you participated in during the past 12 months?

	All Respondents	3 Rural Counties	Douglas County
None of the above	36.09%	25.98%	19.03%
Resort-based skiing/snowboarding	31.02%	30.93%	37.16%
Snowshoeing	27.48%	36.49%	45.02%
Sledding/tubing	20.01%	21.24%	18.73%
Back country skiing/snowboarding	14.81%	16.49%	20.85%
Cross country (Nordic) skiing	11.14%	16.91%	21.45%
Other	9.61%	12.58%	10.57%
Ice skating (outdoors)	5.83%	6.19%	4.83%
Snowmobiling	4.80%	7.01%	5.44%

#### What wildlife-related activities have you participated in during the past 12 months?

	All Respondents	<b>3 Rural Counties</b>	Douglas County
Wildlife viewing (excluding bird watching)	45.85%	51.23%	49.40%
Bird watching	36.87%	40.33%	42.47%
Fishing	31.23%	32.72%	27.11%
None of the above	29.74%	22.63%	25.30%
Hunting	16.08%	17.28%	12.05%
Other	3.24%	2.88%	3.92%
Ice fishing	2.68%	2.67%	1.20%

#### Question 10

What outdoor sports (team/individual) have you participated in during the past 12 months?

	All Respondents	3 Rural Counties	Douglas County
None of the above	47.10%	46.58%	48.02%
Swimming	20.19%	19.25%	20.06%
Golf	16.41%	18.01%	19.45%
Disc/Frisbee golf	14.28%	13.87%	13.98%
Tennis/pickleball	10.84%	9.52%	11.25%
Basketball	7.31%	6.21%	4.26%
Other	9.19%	11.39%	8.81%
Soccer	7.08%	6.00%	5.17%
Volleyball	4.29%	3.11%	2.43%
Softball	4.25%	3.31%	2.74%
Rodeo	3.91%	6.63%	2.13%
Baseball	3.81%	2.90%	1.82%
Football	2.96%	1.04%	.91%

#### What other outdoor activities have you participated in during the past 12 months?

	All Respondents	<b>3 Rural Counties</b>	Douglas County
Tent camping	51.38%	45.68%	43.37%
Picnicking	51.12%	51.65%	51.20%
RV camping/cabins	42.02%	54.32%	50.60%
Target or skeet shooting	22.44%	25.93%	19.58%
Playground activities	21.94%	17.28%	18.37%
Rock climbing	18.81%	11.93%	12.95%
Geocaching	11.18%	12.35%	8.73%
None of the above	10.8%	8.23%	9.04%
Other	7.87%	7.82%	6.93%

#### Question 12

Are there local outdoor recreation facilities or opportunities within a comfortable walking distance of your home?

	All Respondents	<b>3 Rural Counties</b>	Douglas County
Yes	67.77%	64.80%	72.73%
No	32.23%	35.20%	27.27%

#### **Question 13**

Approximately how close to where you live is your nearest outdoor recreation facility or opportunity?

	All Respondents	<b>3 Rural Counties</b>	Douglas County
Less than 1 mile	45.84%	45.87%	52.11%
1 – 5 miles	39.06%	38.64%	37.95%
6 – 10 miles	8.95%	7.85%	6.93%
More than 10 miles	6.15%	7.64%	3.01%

#### **Question 14**

How important is it for you to have a local outdoor recreation facility/opportunity within a comfortable walking distance of your home?

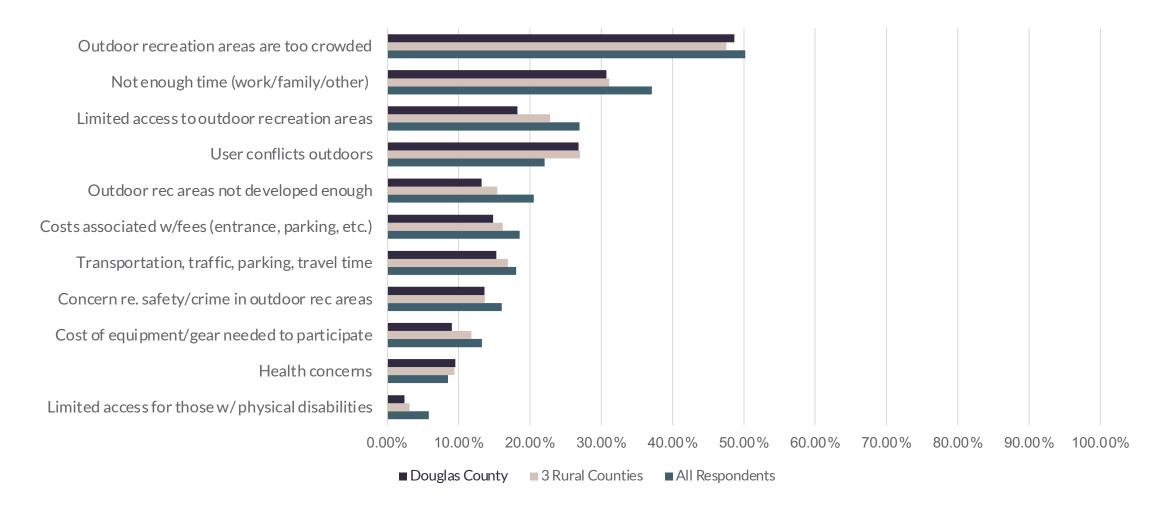
	All Respondents	<b>3 Rural Counties</b>	Douglas County
Open space	87.72%	70.33%	90.30%
Park	72.42%	26.07%	57.37%
Trailhead	74.37%	44.89%	77.74%
Recreational facility	49.81%	15.25%	36.13%

How far are you or members of your family willing to travel to recreate outdoors in Nevada?

	All Respondents	<b>3 Rural Counties</b>	Douglas County
More than 50 miles	58.97%	56.52%	51.52%
25 – 50 miles	18.63%	22.36%	23.33%
11 - 25 miles	11.32%	13.46%	16.06%
4 – 10 miles	7.57%	5.80%	6.36%
½ - 3 miles	2.87%	1.04%	1.52%
Less than ½ mile	.63%	.83%	1.21 %



Indicate how much of a barrier each choice is in preventing you from participating in outdoor recreation in NV? (moderate + significant)



Do you or anyone in your household have a disability that must be considered when planning outdoor activities?

	All Respondents	<b>3 Rural Counties</b>	Douglas County
No	85.53%	82.64%	83.64%
Yes	14.47%	17.36%	16.36%

#### Question 18

If yes, what type of disability?

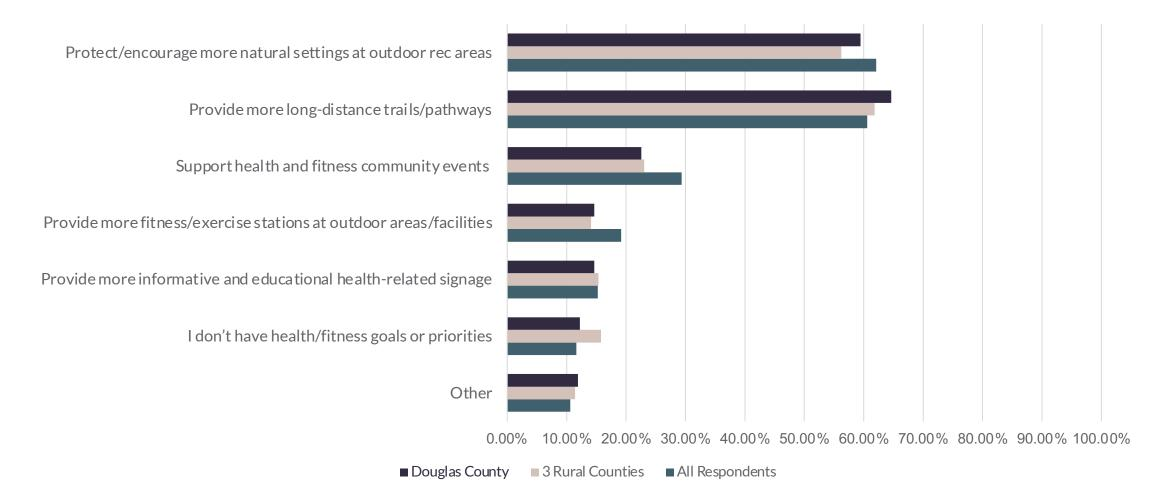
	All Respondents	<b>3 Rural Counties</b>	Douglas County
Physical	79.61%	76.40%	76.27%
Other	15.69%	22.47%	22.03%
Hearing	12.49%	13.48%	11.86%
Learning/Cognitive	8.02%	5.62%	6.78%
Vision	6.07%	6.74%	1.69%

#### Question 19

Do the outdoor recreational facilities and/or public lands you use to recreate outdoors meet the needs of your disability?

	All Respondents	3 Rural Counties	Douglas County
Yes	74.14%	75.25%	76.47%
No	25.86%	24.75%	23.53%

How could outdoor recreation areas/facilities assist you in achieving your health and fitness goals or priorities?



Have you or has your family increased or decreased your outdoor activities as a result of the COVID-19 pandemic

	All Respondents	3 Rural Counties	Douglas County
Increased	40.27%	32.65%	31.53%
Decreased	22.79%	21.56%	22.22%
No Change	36.43%	45.79%	46.25%

#### Question 22

Do you have any of the following?

	All Respondents	3 Rural Counties	Douglas County
None of the above	53.98%	54.56%	59.09%
Arthritis	14.57%	20.54%	20.00%
Depression	13.22%	9.75%	6.67%
Hypertension/high blood pressure	12.77%	12.66%	11.82%
Asthma	11.18%	8.09%	6.67%
Obesity	8.77%	7.26%	4.24%
Other	5.15%	5.81%	5.76%
Mental health problems	5.01%	3.73%	1.82%
Diabetes	4.89%	4.36%	3.03%
PTSD	4.68%	4.36%	2.12%
Heart disease	3.17%	3.11%	3.03%
Epilepsy	.42%	.41%	.30%

#### Do you have any children under 18?

	All Respondents	3 Rural Counties	Douglas County
No	72.03%	78.76%	83.13%
Yes	27.97%	21.24%	16.87%

#### Question 24

What outdoor activities have your children tried in the past?

	All Respondents	3 Rural Counties	Douglas County
Camping	79.55%	89.16%	90.30%
Hiking	78.34%	83.13%	87.27%
Bicycling (road, mountain, BMX)	66.24%	67.07%	69.70%
Swimming/water sports	62.88%	57.83%	57.58%
Fishing	55.59%	59.84%	58.79%
Team or individual sports	53.23%	53.01%	53.33%
Running, jogging, trail running	52.45%	54.62%	54.55%
Skiing/snowboarding/snowshoeing	52.28%	58.63%	66.67%
Rafting/kayaking/boating	48.23%	61.04%	65.45%
Wildlife viewing	45.79%	50.20%	49.10%
Off-highway vehicle riding (OHV)	36.09%	42.37%	36.97%
Target shooting/trap shooting/archery	34.98%	44.28%	33.94%
Skateboarding	32.75%	34.54%	33.94%
Rock climbing	28.66%	28.51%	28.48%
Hunting	20.85%	24.10%	16.36%
Other	7.30%	10.84%	10.91%
None of the above	2.47%	1.61%	.61%.

#### What factors limit your children's engagement with the outdoors?

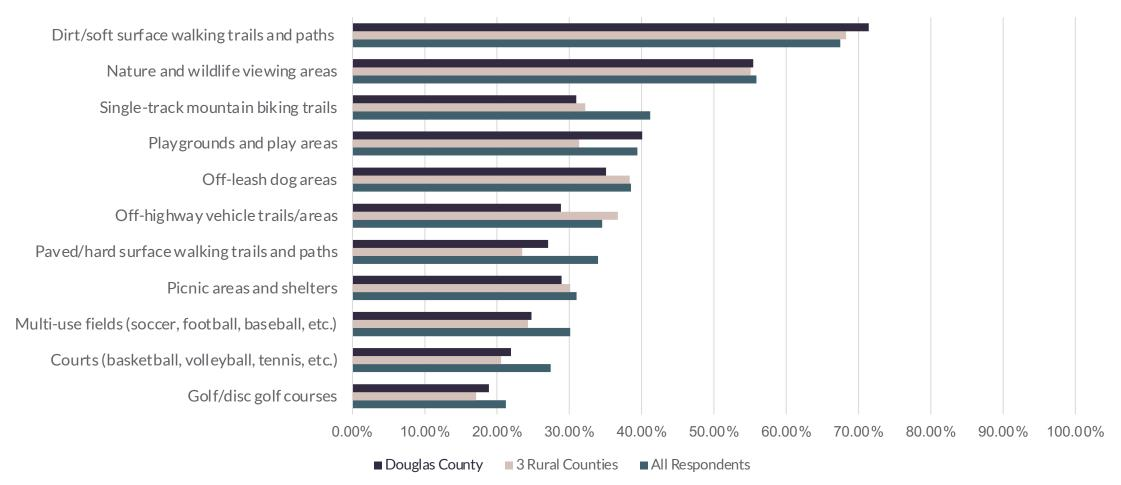
	All Respondents	<b>3 Rural Counties</b>	Douglas County
Busy schedule	62.46%	66.88%	72.45%
Other entertainment options	31.21%	37.77%	33.67%
Money/finances	17.74%	18.18%	15.31%
Lack of interest	17.59%	14.94%	16.33%
No open/natural spaces nearby	15.18%	10.39%	9.18%
Lack of accessibility	13.52%	14.29%	15.31%
No safe open/natural spaces nearby	13.27%	11.04%	9.18%
Other	11.31%	10.39%	8.16%
No transportation	6.13%	7.79%	10.20%

#### Question 26

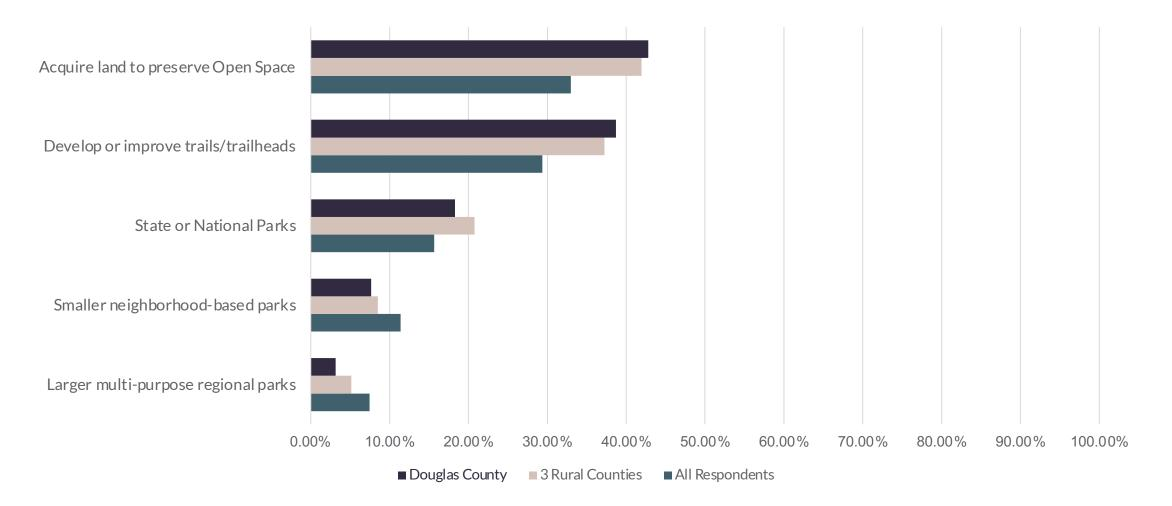
Indicate if you have used any of the following types of outdoor recreation areas in NV in the past 12 months?

	All Respondents	<b>3 Rural Counties</b>	Douglas County
State parks, forests or wildlife management areas	88.24%	91.99%	93.69%
National parks, forests, and recreation areas	80.13%	81.72%	84.98%
Local/municipal parks	79.96%	70.23%	72.37%
County parks	64.59%	65.71%	66.67%
Private/commercial recreation areas	29.68%	29.77%	29.13%
Other	4.74%	5.54%	5.11%
I have not used any of these types of facilities	1.42%	1.03%	.90%

How much of a priority do you feel each of the following types of recreation areas should be for future investment where you live? (essential + high priority)




Where would you like to see the biggest focus of recreation resources in NV? (#1 priority)

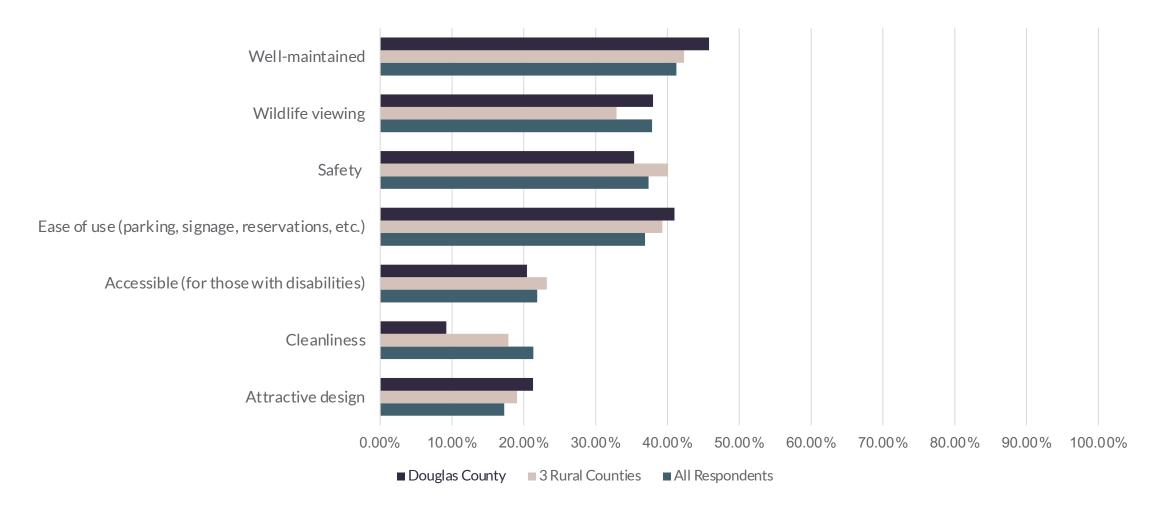


What level of priority do you personally place on allocating funding for parks, trails, open space and outdoor recreation facilities in NV?

	All Respondents	<b>3 Rural Counties</b>	Douglas County
High priority	66.38%	67.98%	71.52%
Medium priority	28.54%	28.93%	26.36%
Low priority	3.85%	1.86%	1.21%
Not a priority	1.23%	1.24%	.91%



Provide your top three priorities from the following elements of outdoor recreation facilities in NV? (#1 priority)



#### DEMOGRPAHICS

Highlights of "typical" survey respondents (most frequent answers) based on SCORP public survey demographic questions:

- AGE GROUP:
  - Of all survey respondents, 40% were 45 to 64-years. Rural county respondents, 43% 45 to 64-years. Douglas County respondents 44% 45 to 64-years.
- GENDER:
  - Of all survey respondents, 52% were male. Rural county respondents were 51% female. Douglas County respondents were 48% male, 51% female, and 1% gender diverse/non-binary.
- RACIAL/ETHNIC BACKGROUND:
  - Of all survey respondents, 87% were white, non-Hispanic/Latino. Rural respondents were 91% white, non-Hispanic/Latino. Douglas County respondents were 91% white, non-Hispanic/Latino.
- LEVEL OF ACTIVITY:
  - Of all respondents, 53% were moderately active. Rural county respondents, 60% moderately active. Douglas County respondents, 60% moderately active.
- EDUCATION:
  - Of all respondents, 34% have a bachelor's degree. Rural county respondents, 34% have a bachelor's. Douglas County respondents, 39% have a bachelor's degree.
- COUNTY OF RESIDENCE:
  - 41% of all survey respondents reside in Washoe County. Douglas County provided 5.5% of the public survey responses.
- YEARS IN NEVADA:
  - Of all survey respondents, 26% have lived in Nevada 21–35 years. Rural county respondents 21–35 years, 27%. Douglas County respondents, 25% have lived in Nevada 21-35 years.
- HOUSEHOLD ANNUAL INCOME:
  - 25% of all survey respondents cited household annual income between \$100,000 \$149,000. Rural county respondents 26%, and 28% of Douglas County.

Public Survey Part 2 Responses:	All Respondents	3 Rural Counties	Douglas County
	720	54	38
	100%	7.5%	5.28%

#### Part 2 - Question 1

Approximately how many of your outdoor recreation experiences were day trips (started and ended on the same day) during the previous 12 months?

	All Respondents	<b>3 Rural Counties</b>	Douglas County
More than 12 day-trips last year	67.27%	75.00%	81.82%
6 to 11	12.12%	10.00%	6.82%
2 to 5	9.47%	8.33%	6.82%
Once a month (12x in last year)	8.64%	3.33%	2.27%
None	1.25%	3.33%	2.27%
One	.97%	0%	0%
l am not sure	.28%	0%	0%

#### Part 2 - Question 2

Approximately how many of your outdoor recreation trips were overnight trips during the previous 12 months?

	All Respondents	<b>3 Rural Counties</b>	Douglas County
2 to 5	36.07%	38.33%	45.45%
6 to 11	22.28%	21.67%	13.64%
None	18.25%	28.33%	25.00%
More than 12 trips last year	10.03%	8.33%	6.82%
One	8.91%	5.00%	4.55%
Once a month (12x last year)	4.04%	3.33%	4.55%
l am not sure	.42%	0%	0%

#### Part 2 - Question 3

How do you learn about outdoor activities and events?

	All Respondents	<b>3 Rural Counties</b>	Douglas County
Online (social media, sites, apps, blogs, ads)	83.92%	85.00%	81.82%
Word of mouth	73.15%	66.67%	68.18%
Print (newspaper, magazine, brochures)	36.64%	46.67%	52.27%
Other	16.36%	21.67%	27.27%
Television	12.59%	6.67%	6.82%
Radio	6.57%	8.33%	9.09%
Library	3.78%	5.00%	4.55%

#### Part 2 - Question 4a

#### What technology do you use to do research on where to go/visit?

	All Respondents	3 Rural Counties	Douglas County
All Trails	52.79%	50.94%	55.26%
Facebook	40.87%	47.17%	36.84%
Instagram	18.89%	20.75%	23.68%
Trail Forks	17.49%	16.98%	15.79%
MTB Project	15.94%	18.86%	18.42%
Gaia	9.44%	11.32%	10.53%
Strava	8.67%	5.66%	5.26%
Onyx Hunt	6.35%	5.66%	2.63%
Garmin	5.73%	9.43%	5.26%
Onyx Off-Road	5.26%	11.32%	2.63%
Apple Activity	2.48%	0%	0%
TikTok	.93%	0%	0%
Slopes	.62%	0%	0%
Fitbit	.62%	0%	0%
Nike	.46%	0%	0%
Polar	.31%	0%	0%

#### Part 2 - Question 4b

What technology do you use to track your activities (speed, distance, route elevation, etc.)?

	All Respondents	3 Rural Counties	Douglas County
Garmin	26.93%	35.85%	31.58%
Strava	19.81%	22.64%	23.68%
All Trails	14.71%	0%	0%
Fitbit	10.68%	13.20%	18.42%
Gaia	9.75%	3.77%	2.63%
Apple Activity	7.89%	13.20%	13.16%
Facebook	6.66%	0%	0%
Trail Forks	6.35%	3.77%	2.63%
Onyx Hunt	3.72%	3.77%	5.26%
Onyx Off-Road	3.25%	3.77%	2.63%
MTB Project	2.32%	7.55%	2.63%
Instagram	1.70%	1.89%	0%
Polar	.62%	1.89%	2.63%
Slopes	.62%	0%	0%
Nike	.31%	0%	0%
TikTok	0	0%	0%

#### Part 2 - Question 4c

#### What technology do you use to assist in the activity (navigation, payment of fees, etc.)?

	All Respondents	3 Rural Counties	Douglas County
All Trails	21.05%	11.32%	15.79%
Garmin	15.59%	15.09%	15.79%
Facebook	10.03%	5.66%	2.63%
Gaia	9.10%	11.32%	13.16%
Trail Forks	9.10%	7.55%	10.53%
MTB Project	4.78%	9.43%	10.53%
Strava	4.01%	3.77%	2.63%
Onyx Hunt	4.01%	3.77%	2.63%
Onyx Off-Road	2.93%	3.77%	6.67%
Apple Activity	2.01%	0%	13.33%
Instagram	2.01%	0%	0%
Slopes	.46%	0%	0%
Fitbit	.31%	0%	0%
Nike	.15%	0%	0%
Polar	0%	0%	0%
TikTok	0%	0%	0%

#### Part 2 - Question 4d

What technology do you use to share your adventures (photos, blogs, etc.)?

	All Respondents	3 Rural Counties	Douglas County
Facebook	51.70%	56.60%	57.89%
Instagram	38.70%	33.96%	34.21%
Strava	9.60%	9.43%	10.53%
All Trails	4.17%	3.77%	5.26%
Garmin	2.48%	0%	0%
Trail Forks	1.55%	0%	0%
Gaia	1.24%	1.89%	2.63%
Apple Activity	1.08%	1.89%	2.63%
TikTok	.77%	0%	0%
Onyx Off-Road	.62%	0%	0%
Onyx Hunt	.62%	1.89%	2.63%
MTB Project	.62%	1.89%	2.63%
Slopes	.15%	0%	0%
Fitbit	.15%	0%	0%
Polar	0%	0%	0%
Nike	0%	0%	0%

#### Part 2 - Question 5

In the last year, did you recreate outdoors one day or more in Region 1? (Northeastern NV = Elko, Spring Creek, Lamoille, Wells, West Wendover, Jarbridge, Jackpot, Lovelock, Winnemucca, Battle Mountain, Gerlach and Denio)

	All Respondents	<b>3 Rural Counties</b>	Douglas County
Yes	40.11%	43.33%	38.64%
No	59.89%	56.67%	61.36%

#### Part 2 - Question 12

In the last year, did you recreate outdoors one day or more in Region 2? (Western NV = Carson City, Carson Valley, Gardnerville, Genoa, Minden, North Lake Tahoe, South Lake Tahoe, Reno, Sparks, and Virginia City)

	All Respondents	<b>3 Rural Counties</b>	Douglas County
Yes	70.69%	100%	100%
No	29.31%	0%	0%

#### Part 2 - Question 19

In the last year, did you recreate outdoors one day or more in Region 3? (Central NV = Dayton, Austin, Eureka, Ely, Baker, Fallon and Fernley)

	All Respondents	<b>3 Rural Counties</b>	Douglas County
Yes	44.05%	63.33%	56.82%
No	55.95%	36.67%	43.18%

#### Part 2 - Question 26

In the last year, did you recreate outdoors one day or more in Region 4? (Southern NV = Alamo, Rachel, Amargosa Valley, Pahrump, Beatty, Caliente, Pioche, Goldfield, Tonopah, Hawthorne, and Yerington)

	All Respondents	<b>3 Rural Counties</b>	Douglas County
Yes	47.20%	47.37%	42.86%
No	52.80%	52.63%	57.14%

#### Part 2 - Question 33

In the last year, did you recreate outdoors one day or more in Region 5? (South NV = Las Vegas, North Las Vegas, Boulder City, Henderson, Laughlin, Mesquite, Moapa Valley and Primm)

	All Respondents	<b>3 Rural Counties</b>	Douglas County
Yes	48.67%	18.97%	20.93%
No	51.33%	81.03%	79.07%

#### **Region-Specific Outdoor Recreation Maps**

The purpose of the Part 2 survey was to gather more specific information about outdoor recreation activities over the past year, and where survey respondents participated in those activities. To determine location, we utilized the five geographic regions of Nevada as designated by Travel Nevada, the state's tourism marketing portal (travelnevada.com), and correlated responses by survey respondent's county of residence.

Douglas County is located in Region 2

#### Region 2

**Out** - Where do the 382 survey respondents from Region 2 (of which 10% were from Douglas County) recreate, and in what top activities do they participate in each Region? The outdoor recreation activity in each region is followed by the number of county survey respondents for that activity.

#### **Region 2: Out**

Where do the 382 survey respondents from **Region 2** recreate, and in what top activities do they participate in each Region?

## **15%** Region 2 respondents go to Region 1 to:

Hike/Walk 116	OHV 46
Tent Camp 68	Picnic 39
View Wildlife 65	Hunt 34
RV Camp 62	Backpack 31
Bird watch 51	Fish 28

## **52%** Region 2 respondents go to Region 3 to:

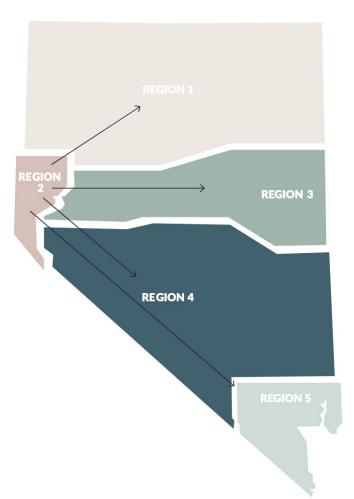
Hike/Walk 112	OHV 49
View Wildlife 65	Picnic 48
RV Camp 64	Mtn Bike 35
Birdwatch 62	Hunt 22
Tent Camp 54	Fish 17

### **33%** Region 2 respondents go to Region 4 to:

Hike/Walk 72	Tent Camp 34
RV Camp 50	OHV 25
View Wildlife 47	Mtn Bike 24
Birdwatch 41	Swim 11
Picnic 39	Motorcycle 9



Hike/Walk 55	Picnic 17
RV Camp 33	Rock Climb 13
View Wildlife 22	Tent Camp 13
Mtn Bike 18	OHV 12
Birdwatch 17	Road Bike 8



#### **Region 2**

In - What % of survey respondents from other Regions come to Region 2 to recreate, and in what top activities do they participate in Region 2? The outdoor recreation activity in each region is followed by the number of county survey respondents for that activity.

#### **Region 2: In**

What % of survey respondents from other Regions come to Region 2 to recreate, and in what top activities do they participate in Region 2?

## Region 1 respondents go to Region 2 to:

Walk/Hike 8 Sled/Tube 3 Fish 3 Ski 4 Tent Camp 3 View Wildlife 4 Swim 3

#### **Region 3 respondents** go to Region 2 to:

Walk/Hike 11 Motorcycle 5 OHV 9 Mtn Bike 5 View Wildlife 6 Tent Camp 4 Run/Jog 4 RV Camp 6 Picnic 6

**28%** Region 4 respondents

Hike/Walk 5

RV Camp 5

Walk/Hike 40

Picnic 23 View Wildlife 18

Swim 15

Birdwatch 15

OHV 3

Hunt 3

go to Region 2 to:

Fish 3

Picnic 3

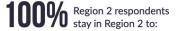
Region 5 respondents go to Region 2 to:

Tent Camp 3

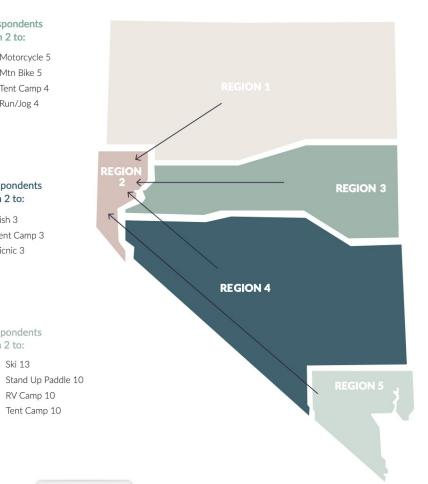
Ski 13

RV Camp 10

Tent Camp 10



Hike/Walk 325 View Wildlife 142 Mtn Bike 178 Skiing 141 Birdwatch 172 Tent Camp 110 Picnic 167 OHV 101 Snowshoe 152 Road Bike 148



## Thank You