

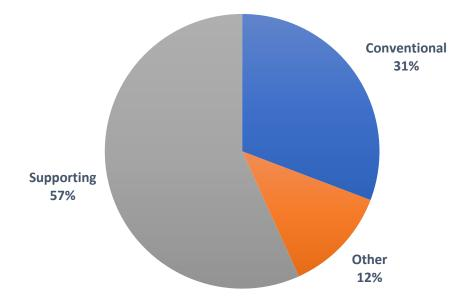
## 2020-Nevada

## **Outdoor Recreation Satellite Account (ORSA)**

Value added (GDP)		Employment		Compensation	
ORSA total	Share of state	ORSA total	Share of state	ORSA total	Share of state
\$4.0 billion	2.3%	49,501 jobs	3.8%	\$2.2 billion	2.4%

Value Added by Select ORSA Activity (thousands of dollars)								
Activity	2018	2019	2020	State rank				
Boating/Fishing	179,497	194,931	260,673	34				
RVing	130,914	140,659	155,967	31				
Motorcycling/ATVing	64,214	68,195	76,832	34				
Hunting/Shooting/Trapping	63,649	64,701	62,648	39				
Snow Activities	53,096	59,193	45,111	23				
Climbing/Hiking/Tent Camping	34,063	37,256	37,370	30				
Equestrian	33,876	31,374	27,624	42				
Bicycling	10,761	12,753	14,831	30				
Recreational Flying	7,465	9,062	9,399	34				

## Value-added Composition of Outdoor Recreation Activities



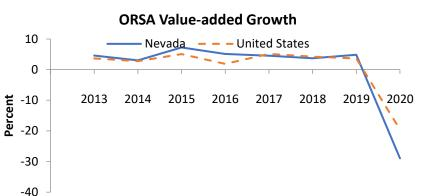
**Conventional ORSA** activities include traditional outdoor activities such as camping, hiking, boating, and hunting. **Other ORSA** activities include those that take place outside, such as gardening and outdoor concerts. **Supporting ORSA** activities are those that contribute to the core activities and include such things as construction, travel and tourism, local trips, and government expenditures.

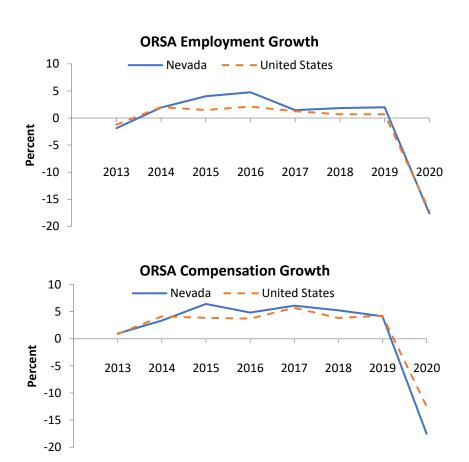


In 2020, Nevada ranked 29th among all states in ORSA value-added and 47th among all states in ORSA value added growth. Since 2019, ORSA value added has decreased 29 percent in Nevada, compared with a decrease of 19.5 percent for the United States.

In 2020, Nevada ranked 28th among all states in ORSA employment and 35th among all states in ORSA employment growth. Since 2019, ORSA employment has decreased 17.6 percent in Nevada, compared with a decrease of 17.1 percent for the United States.

In 2020, Nevada ranked 27th among all states in ORSA compensation and 47th among all states in ORSA compensation growth. Since 2019, ORSA compensation has decreased 17.5 percent in Nevada, compared with a decrease of 12.5 percent for the United States.





Average compensation per wage-and-salary job in Nevada ORSA industries was \$44,430 in 2020, compared with \$69,686 for all salaried iobs in the state.

**ORSA value added** consists of the gross output of an industry less its intermediate inputs; the contribution of an industry to gross domestic product.

**ORSA employment** consists of all wage-and-salary jobs in which workers are engaged in the production of ORSA goods and services.

**ORSA compensation** consists of the remuneration (including wages and salaries, as well as benefits such as employer contributions to pension and health funds) payable to employees in return for their ORSA work during a given year.